



Corporate Briefing Presentation

Friday, November 24th, 2023 | 4:00 PM

-----DISCLAIMER-----

THIS PRESENTATION IS NOT AN OFFER OR SOLICITATION OF AN OFFER TO BUY OR SELL ANY SECURITIES OR ANY INVESTMENT.

This presentation has been prepared by Aisha Steel Mills Limited ("ASML") solely for information purposes. No representation or warranty express or implied is made thereto, and no reliance should be placed on, the fairness, accuracy, sufficiency, completeness or correctness of the information or any opinion contained herein or any opinion rendered thereto. The information contained in this presentation should be considered in the context of the circumstances prevailing at the time and will not be updated to reflect any developments that may occur after the date of the presentation. Neither ASML nor any of its respective affiliates, officials, advisors, associates, employees or any person working for, under or on behalf, shall have any responsibility and/or liability of any nature whatsoever (in contract or otherwise) for any loss whatsoever arising from any use of this presentation or its contents or otherwise arising in connection with this presentation.

This presentation does not constitute or form part of a prospectus, offering circular or offering memorandum or an offer, solicitation, invitation or recommendation to purchase or subscribe for any securities and no part of it shall form the basis of, or be relied upon in connection with, or act as any inducement to enter into any arrangement, agreement, contract, commitment or investment decision in relation to any securities. This presentation shall not at all be intended to provide any disclosure upon which an investment decision could be made. No money, securities or other consideration is being solicited, and, if sent in response to this presentation or the information contained herein, will not be accepted. The presentation may contain statements that reflect ASML's own beliefs and expectations about the future. These forward-looking statements are based on a number of assumptions about the future, which are beyond ASML's control. Such forward-looking statements represent, in each case, only one of many possible scenarios and should not be viewed as the most likely or standard scenario. Such forward looking statements are subject to certain risks and uncertainties that could cause actual results to differ materially from those contemplated by the relevant forward-looking statements. ASML does not undertake any obligation to update any forward-looking statements to reflect events that occur or circumstances that arise after the date of this presentation and it does not make any representation, warranty (whether express or implied) or prediction that the results anticipated by such forward-looking statements will be achieved. In addition, past performance should not be taken as an indication or guarantee of future results.

Certain data in this presentation was obtained from various external data sources that ASML believes to its knowledge, information and belief to be reliable, but ASML has not verified such data with independent sources and there can be no assurance, representation or warranty as to the accuracy, sufficiency, correctness or completeness of the included data. Accordingly, ASML makes no assurance, representation or warranty as to the accuracy, sufficiency, correctness or completeness of that data, and such data involves risks and uncertainties and is subject to change based on various factors.

PROFILE OF COMPANY

COMPANY OVERVIEW

Aisha Steel Mills Limited ("ASML") is a public limited company, incorporated in Pakistan. The shares of the Company are listed on Pakistan Stock Exchange. ASML is a part of Arif Habib group and is one of the largest private sector investments in the value added flat-rolled steel industry in Pakistan. The principal activity of the Company is manufacturing and selling cold rolled and hot dipped galvanized coils.

ASML is one of the major producers of Flat Steel Products i.e. Cold Rolled steel coils and Hot Dipped Galvanized steel coils in Pakistan. It is a state-of-the-art steel rolling complex with the name-plate capacity of 700,000 tons per annum.

Vision & Mission

Vision

To be a global leader in the flat steel industry with the largest share of the local market while fostering the culture of responsible production and consumption to be eventually acknowledged by its customers for quality and service excellence.

Mission

To supply the highest quality products to our clients utilizing sustainable and environmentally responsible procedures. We believe in the power of human capital in accomplishing our goal of responsible production with sustained return to our shareholders and strive to be the supplier and employer of choice in the flat steel industry.

Our Products

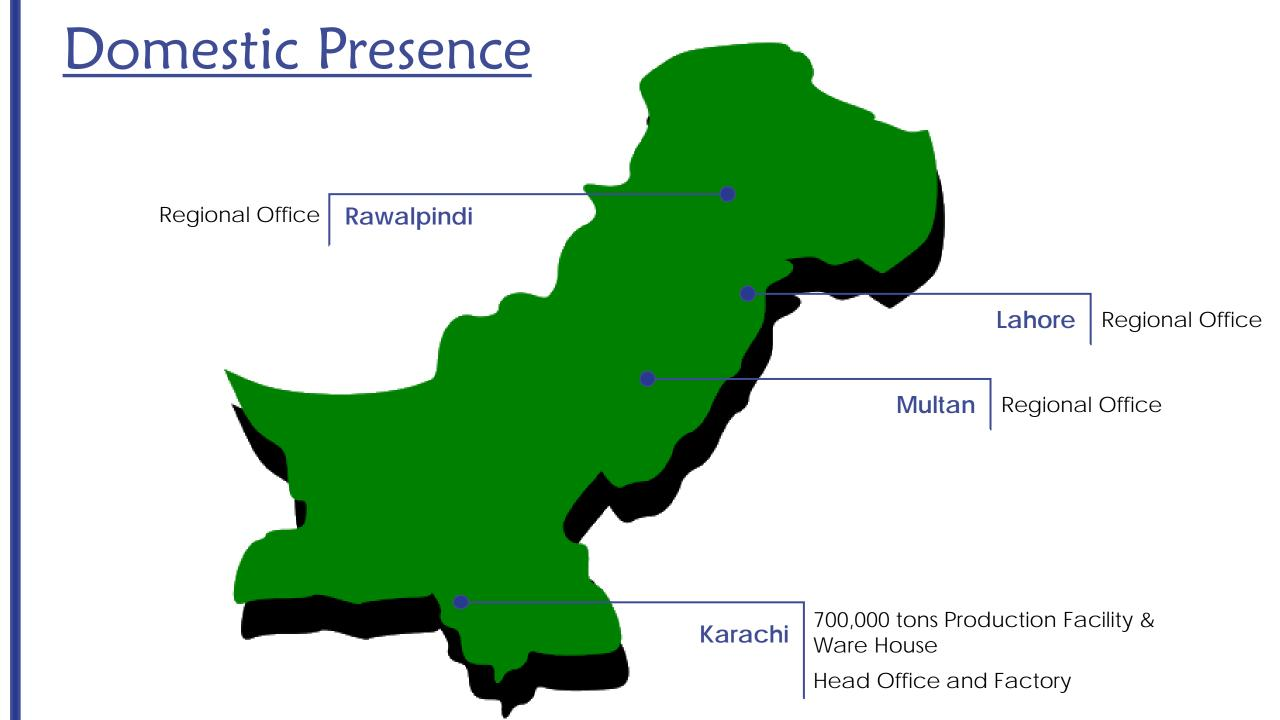
Cold Rolled Coils

- Annual Capacity: 450,000 Tons
- Size (mm): 0.15mm 3mm
- Surface Finish: Matt / Bright

Hot Dipped Galvanized Coils

- Annual Capacity: 250,000 Tons
- Size (mm): 0.15mm 3mm
- Spangle: Zero / Regular
- Coating Thickness: Z06 Z27





STRATEGIC / OPERATIONAL DEVELOPMENTS

International Market Overview

- The HRC prices gradually declined from US\$ 1,000, FOB China present in April 2022 to US\$ 550 in October 2022. The prices gradually increased from November 2022 to March 2023 reaching US\$ 725 on the back of post COVID demand push. However, the declining trend resumed after March reaching US\$ 600 by June 2023.
- The international steel market remained more or less stable during the first quarter of the financial year 2023-24. The HRC price remained around US\$ 600, C&F Pakistan. The market is expected to remain at these levels as demand remains sluggish in China and America as well as in Europe.

 During the year 2022-23, the country, faced multiple challenges on both political and economic fronts. Political instability perpetuated, leading to severe economic crises. The rupee depreciated by over 25% and interest rate rose above 20%. The acute balance of payment crises made default risk eminent. The situation, unfortunately, deteriorated further when large areas of the country flooded following monsoon rains, causing extensive damage to the infrastructure and agriculture.

 In order to manage the precarious situation, abrupt policy changes were enforced by the government. Amongst the measures taken, included mandatory requirement of depositing 100% cash margin for opening letter of credit. It remained in force from April 2022 to March 2023, causing serious disruption in material flow, leading to slow down and in some cases stoppage of operations. The import restrictions and payment issues impacted the entire value chain across the sectors. The auto sector in particular was hit hard resulting in slow offtake of CRC and GI coils by all the major OEM's.

 The expensive HRC consignments, booked by ASML in May/June 2022, arrived at Karachi Port in July/August 2022. However, these consignments could not be released due to non-payment on account of foreign exchange restrictions imposed by the central bank. This resulted in production loss, accumulation of financial charges, exchange loss, demurrage etc. The sharp devaluation of rupee against foreign currencies increased local taxes when the consignments were ultimately released. Delay in payment shattered confidence of major suppliers who restrained from offering fresh cargoes, making procurement difficult.

 The tough economic situation continued to bite in the first quarter of the current financial year. However, the situation is showing some signs of improvement. Recently few key administrative and financial measures were introduced to control rupee devaluation. The rupee started to recover against US\$ from its weakest point of PKR 308 to a dollar, (September 5, 2023) to PKR 287 as on 30 September 2023. The stable and fairly valued rupee shall be helpful in putting the economy back on track.

Macroeconomic Factors

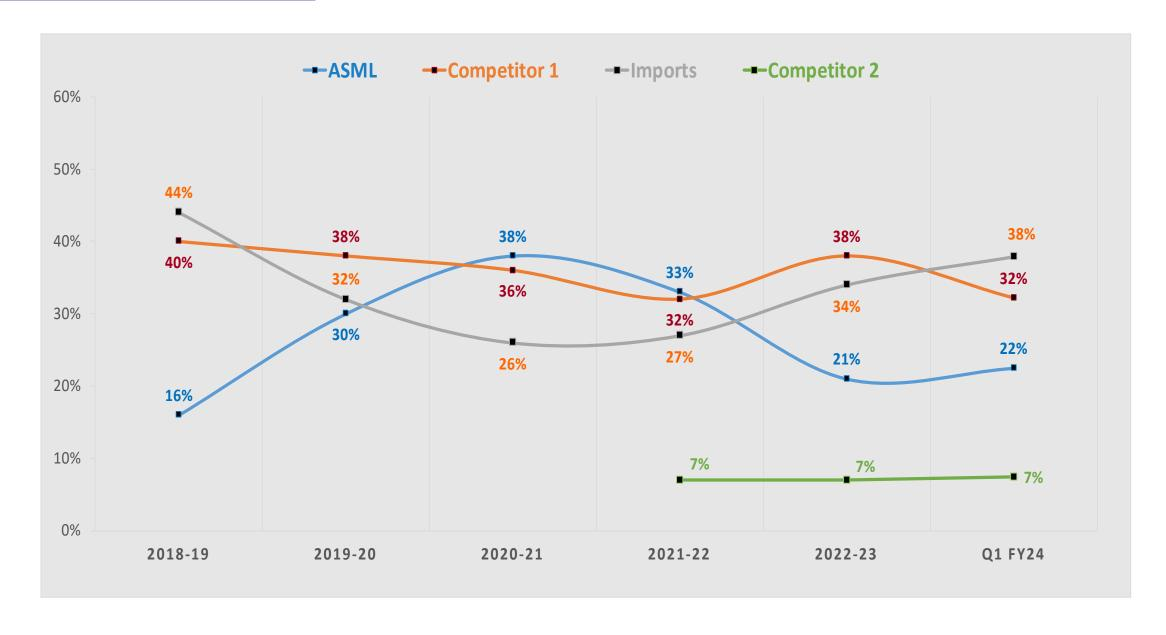
Jul-22
Aug-22
Sep-22
Oct-22
Nov-22
Dec-22
Jan-23
Feb-23
Mar-23
Apr-23
May-23
Jun-23
Jul-23
Aug-23
Sep-23

Kibor 3 M	USD	EURO	JPY	CNY	HRC
15.69	240.40	246.08	1.81	35.83	\$650
15.92	220.60	221.76	1.59	32.15	\$640
15.77	229.95	225.84	1.59	32.50	\$600
15.76	222.90	222.54	1.51	30.78	\$560
16.92	224.40	232.70	1.62	31.58	\$580
17.00	226.90	242.33	1.71	32.70	\$650
17.87	270.10	293.53	2.07	40.17	\$680
19.85	260.30	276.19	1.91	37.62	\$662
21.98	284.10	310.38	2.14	41.61	\$660
22.05	284.35	313.96	2.13	41.28	\$670
22.19	285.80	306.38	2.04	40.37	\$625
22.91	287.10	314.27	2.00	39.98	\$600
23.14	286.90	316.49	2.02	40.33	\$600
23.17	304.90	333.64	2.09	42.00	\$600
22.66	289.10	304.21	1.93	39.74	\$600

% Change

44.42%	20.26%	23.62%	6.63%	10.91%	-7.69%

Market Share



DETAILS OF FINANCIAL INFORMATION

Aisha Steel Highlights


2.26+ million tons production-to-date

674+ Employees

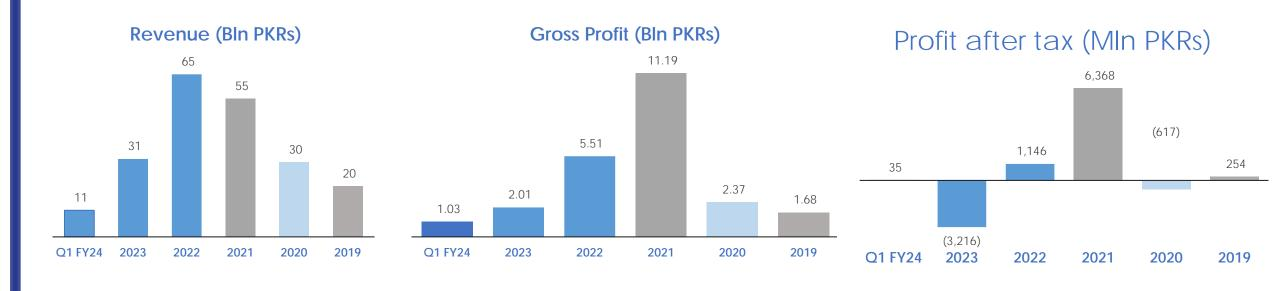
277+ Billions (PKR) turnover generated

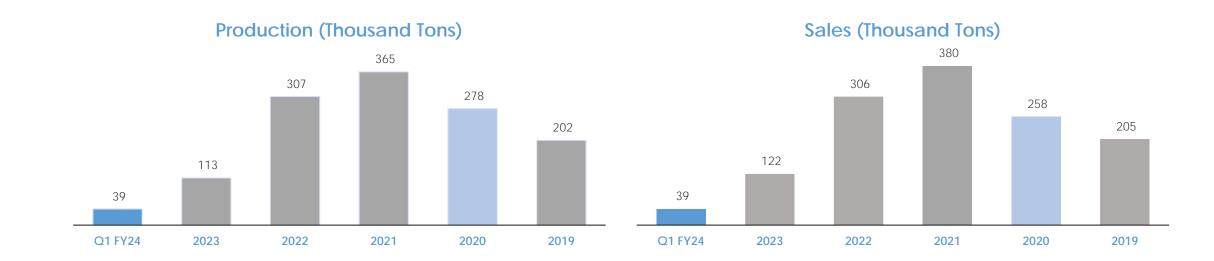
700,000 Tons production capacity

56+ Billions (PKR) contribution to National ex-chequer

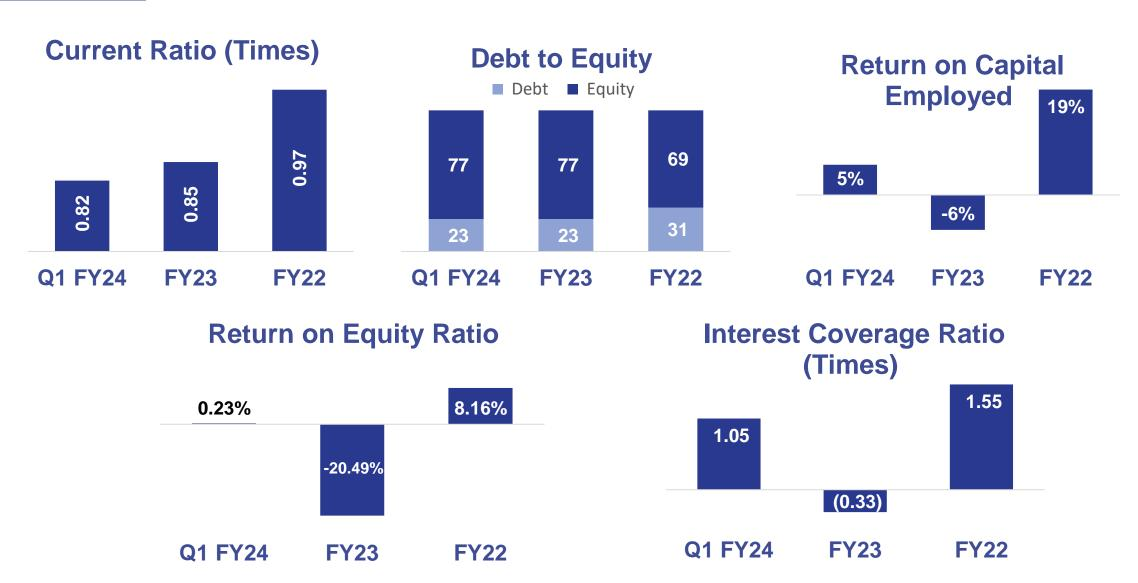


Aisha Steel's Trendline





Ratios



Results (PKR in '000)

	Q1 FY 2024	FY 2023	FY 2022
Sales	10,599,480	31,102,382	64,830,418
Cost of sales	(9,565,914)	(29,088,829)	(59,316,732)
Gross profit	1,033,566	2,013,553	5,513,686
Selling and distribution cost	(66,377)	(141,786)	(421,489)
Administrative expenses	(100,970)	(413,221)	(395,401)
Operating profit	866,219	1,458,546	4,696,796
Other income / (expenses)	135,970	(2,801,462)	(1,208,394)
Finance costs	(971,612)	(3,637,516)	(2,298,850)
Other income	19,059	139,128	85,584
(Loss) / Profit before taxation	49,636	(4,841,304)	1,275,136
Income tax (expense) / credit	(14,395)	1,625,651	(129,023)
Profit / (Loss) after taxation	35,241	(3,215,653)	1,146,113

QUESTION & ANSWER SESSION





Thank You

Corporate Briefing Session